
Sacred Music for Ukulele Tablature Method: A Journey into the Divine

Music, a universal language that transcends boundaries, has long been intertwined with spirituality. Sacred music, specifically, holds a profound place in religious traditions, connecting believers to the divine through its emotive melodies and evocative lyrics. In this comprehensive guide, we embark on a musical pilgrimage, exploring the enchanting world of sacred music for ukulele using the tablature method. This journey will unravel the intricate techniques, provide a comprehensive overview of tablature notation, and guide you through the process of playing sacred songs on the ukulele.



Sacred Music for Ukulele: Tablature Method Book

by Melinda R. Cordell

★ ★ ★ ★ 5 out of 5

Language : English

File size : 6041 KB

Screen Reader : Supported

Print length : 28 pages



Delving into the Sacred Musical Landscape

Sacred music encompasses a wide spectrum of musical genres, each reflecting the unique traditions and beliefs of different cultures and religions. From the ethereal harmonies of Gregorian chant to the soulful melodies of gospel music, sacred music uplifts the spirit, inspires devotion, and fosters a sense of community. In this guide, we focus primarily on

Christian sacred music, exploring traditional hymns, psalms, and spirituals, which have long been cherished by Christian communities worldwide.

The Ukulele: A Versatile Instrument for Sacred Melodies

The ukulele, with its cheerful sound and portable size, may not immediately come to mind when we think of sacred music. However, this unassuming instrument has proven to be a surprisingly versatile companion for spiritual melodies. Its bright, cheery tones lend a joyful touch to hymns, while its intimate sound creates a sense of personal connection with the divine. Moreover, the ukulele's relatively simple construction and intuitive fingering make it an accessible instrument for musicians of all levels.

Understanding Tablature Notation

Tablature, a simplified form of musical notation, is widely used for ukulele music. It provides a clear and easy-to-follow representation of fingering positions on the instrument's fretboard. In ukulele tablature, each horizontal line represents a string, with numbers indicating the fret on which to place your finger. Open strings are denoted by zeros. By following the numbered fret positions, you can accurately play the melody and chords of a particular song.

Mastering the Techniques: A Step-by-Step Approach

Playing sacred music on the ukulele involves a combination of strumming patterns, fingerpicking techniques, and chord progressions. In this guide, we provide a step-by-step approach to mastering these techniques, starting with basic strumming patterns and gradually progressing to more complex fingerpicking arrangements. With consistent practice and dedication, you

will develop the skills necessary to play sacred songs with confidence and expression.

Basic Strumming Patterns

- 1. **Down-Up Strum:** A fundamental strumming pattern that involves strumming downward and then upward with your strumming hand.
- 2. **Down-Down-Up Strum:** A variation of the down-up strum, adding an extra downward strum for a fuller sound.
- 3. **Down-Up-Down-Up Strum:** A more rhythmic pattern that alternates between down and up strums, creating a steady beat.

Fingerpicking Techniques

- 1. **Travis Picking:** A popular fingerpicking style characterized by a syncopated thumb and finger pattern.
- 2. **Carter Style:** A fingerpicking technique often used in bluegrass music, involving a combination of finger and thumb rolls.
- 3. **Classical Fingerpicking:** A refined technique that employs precise finger movements for a more nuanced sound.

Essential Chord Progressions

Sacred music often revolves around a few essential chord progressions. Mastering these progressions will enable you to accompany hymns, psalms, and spirituals effectively. Some of the most common chord progressions include:

C - G - Am - F

- G C D Em
- C Am F G
- C-F-G-C

Exploring a Collection of Sacred Songs

To put your newfound skills into practice, we present a collection of sacred songs arranged for ukulele tablature. These songs represent a diverse range of Christian traditions and musical styles, showcasing the versatility of the ukulele in conveying spiritual melodies:

- "Amazing Grace" (Traditional Hymn)
- "O Come, O Come, Emmanuel" (Advent Hymn)
- "His Eye Is on the Sparrow" (Gospel Song)
- "Psalm 23" (The Lord Is My Shepherd)" (Biblical Psalm)
- "Be Thou My Vision" (Irish Spiritual)

Finding Joy and Fulfillment through Sacred Music

Playing sacred music on the ukulele is not merely about mastering techniques and strumming chords; it is about connecting with a higher power through the transformative power of music. As you delve into this musical journey, let the melodies wash over you, uplifting your spirits and inspiring you to live a life filled with joy and fulfillment. Embrace the ukulele as your spiritual companion, and may its enchanting sound resonate within your heart and soul.




Sacred Music for Ukulele: Tablature Method Book

by Melinda R. Cordell


★★★★★ 5 out of 5
Language : English
File size : 6041 KB
Screen Reader : Supported
Print length : 28 pages





My Surly Heart: Poetic Expressions of Unrequited Love from Southern Messenger Poets

In the annals of American literature, the Southern Messenger holds a prominent place as a crucible where some of the most talented poets of the 19th...



Bleach Vol. 50: The Six Fullbringers - A Comprehensive Review

Bleach Vol. 50, titled "The Six Fullbringers," is the 50th installment in the acclaimed Bleach manga series by Tite Kubo. Released in 2010, this volume marks a significant...